
# UNIVERSITY OF WASHINGTON





### **Quick Facts:**


- Seattle, WA
- 46,686 students (68% undergrads)
- 280+ companies started by UW faculty and students
- 180+ academic majors & programs
   Computer Science & Engineering
   College of Engineering
   School of Business

Arts & Sciences –

ACMS, Math, Statistics
Biology, Biochemisty, Physics
Economics, Political Economy
Environmental Studies
Public & Environmental Health
Communications, Journalism
Psychology, Sociology

#### **OUR CITY: SEATTLE**

- UW campus located 6.8 km from city center
- Seattle Metro over 3.8 million people
- Over 200 miles of shoreline
- 400 city parks
- Average temperatures in Seattle
  - January 8C
  - April 14C
  - July 24C
  - October 16C



TECH	
Microsoft	
Amazon	
T-Mobile	
Google	
Intel	

TECH

### MEDICINE & RESEARCH Swedish Medical Center

Seattle Children's Hospital

Providence Health & Services
Fred Hutch Cancer Research

**UW Medicine** 

#### **GOVERNMENT**

City of Seattle
King County, WA
State of Washington
Seattle Public Schools

#### **RETAIL/MFG**

Boeing Starbucks Nordstrom Windermere



TOP 10 COUNTRIES

- CANADA
- CHINA
- HONG KONG
- INDIA
- INDONESIA
- JAPAN
- MALAYSIA
- SOUTH KOREA
- TAIWAN
- THAILAND



### LIVING ON CAMPUS

- More than 2/3 of freshmen live on campus
- 40+ dining options, including vegetarian, vegan, Halal, gluten-free, and an allergen-free kitchen
- Living/Learning communities
- Fully furnished, apartment-style rooms with high-speed internet & cable TV service provided
- New, modern dorms



#1

**MOST INNOVATIVE PUBLIC** UNIVERSITY IN THE U.S. (#7 in the world) Reuters, 2017

**AMONG U.S. PUBLIC INSTITUTIONS** 

Times Higher Education World University Rankings, 2018

#1

**Best Metro Area for STEM Professionals** WalletHub, 2018

#6


Best Place to Live in the U.S.





### COLLEGE ACADEMIC DISTRIBUTION REQUIREMENTS (CADR)

SUBJECT	YEARS REQUIRED
Composition/Literature	4
Mathematics	3
Social Sciences/Social Studies	3
World Languages	2
Lab Science	2
Senior-Year Math-Based Quantitative Course	1
Fine, Visual, or Performing Arts	0.5





### HOLISTIC REVIEW

Applicants are more than grades and test scores. Our holistic review considers all aspects of an applicant and is made up of two parts.

- Academic preparation & performance
- Personal achievements & characteristics

# ACADEMIC PREPARATION & PERFORMANCE

- Strong level of academic achievement
- Strong curriculum
- Strong final year of high school
- Positive grade trend
- GPA in context (IB/AP/A-Levels)
- TOEFL/IELTS scores (SAT/ACT optional, recommended for STEM fields)







# ADMISSION BY THE NUMBERS AUTUMN 2018

**ALL APPLICANTS** 

**45,842** applied

22,207 admitted

7,050 enrolled\*

#### **INTERNATIONAL**

**9,909** applied

3,654 admitted

**1,100** enrolled\*

\* expected



### ADMITTED INTERNATIONAL FRESHMAN PROFILE

**3.84** High school GPA on a 4.0 scale

High school GPA on a 100-point scale

TOEFL

SAT Evidenced-Based Reading & Writing

SAT Math

ACT Composite


ACT Math

Average, Autumn 2018

### APPLICATION CHECKLIST

- Coalition Application
- UW Questions
- Application fee
- Test scores

admit.uw.edu/Apply





## **KEY DATES: APPLICATION**

### **SEPTEMBER 1**

Application opens

### **NOVEMBER 15**

**Application deadline** 

### **DECEMBER 31**

Test scores deadline





# **KEY DATES: DECISION**

**MARCH 1-15** 

MAY 1

Decision notification

Deadline to confirm acceptance

### **COST OF ATTENDANCE** (2018-19)

#### **INTERNATIONAL and U.S. NON-RESIDENTS**

Academic Expenses

Fulltime Tuition & Mandatory Fees \$36,587

Living Expenses

Housing & Food, Insurance, Transportation, etc. \$16,431

TOTAL \$53,018



### **THANK YOU**

#### **KIM LOVAAS**

Director International Student Services Associate Director of International Admissions

Email: intladm@uw.edu

Web: admit.uw.edu

